

NOTES:

- INSTALLER TO PROVIDE GROMMETS AT ALL FRAME PENETRATIONS WHERE POSSIBLE TO AVOID CABLE DAMAGE.
- INSTALLER TO LABEL IGU CABLES WITH IGU NAME TO WHICH IT IS CONNECTED.
- WHEN GLAZING POCKET CANNOT ACCOMMODATE IGU/SWC, INCORPORATE SERVICE LOOP INTO IGU CABLING. MAKE CONNECTION TO SWC AS YOU ARE GLAZING AND PUSH CONNECTOR THROUGH HOLE AND INTO MULLION.
- NO WIRE ROUTING IN SILL.

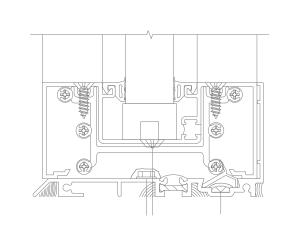
- SUGGESTED IGU SUGGESTED SMART WINDOW CABLE ROUTING CONNECTOR (SWC) ORIENTATIONS

TYPICAL ELEVATION

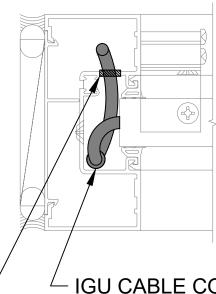
SCALE: NONE

- IGU CABLE CONNECTION TO IGU **SWC IN GLASS POCKET** ─ MIN. 7/16" DIA. HOLE FOR IGU CABLE TO FILE ALL EDGES SMOOTH. INSTALL SILICONE GROMMET,

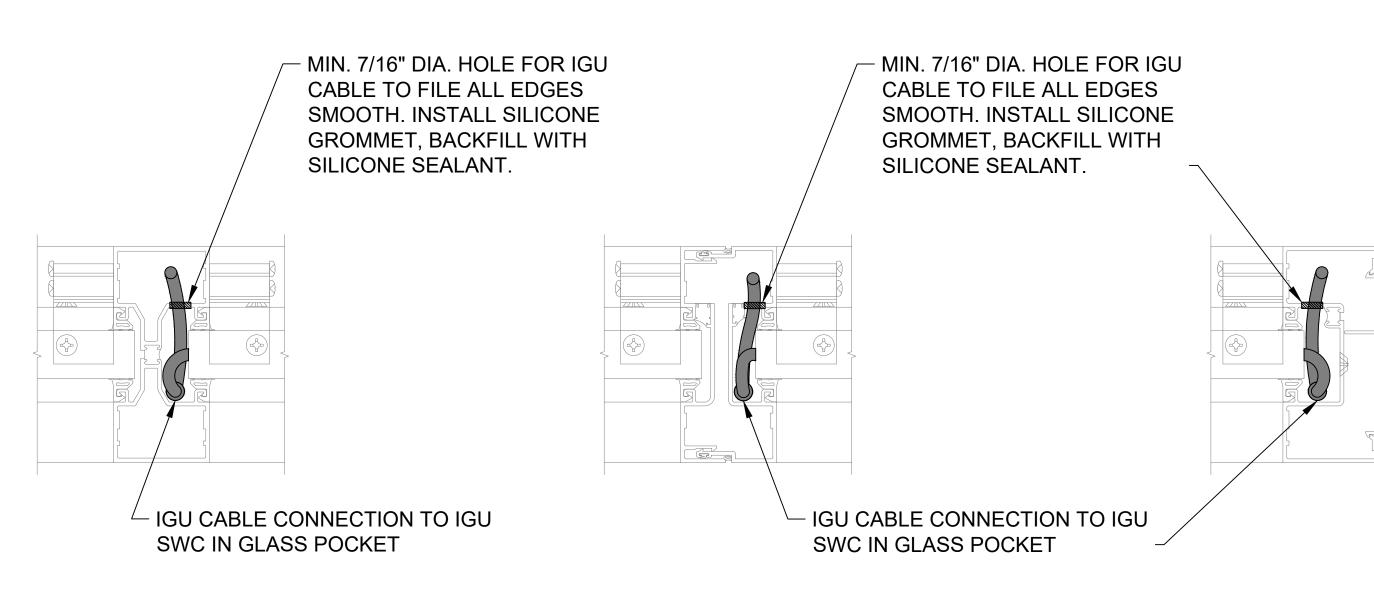
NO CABLE ROUTING IN SILL



MIN. 7/16" DIA. HOLE FOR IGU CABLE TO FILE ALL EDGES SMOOTH. INSTALL SILICONE GROMMET, BACKFILL WITH SILICONE SEALANT. —



└ IGU CABLE CONNECTION TO IGU SWC IN GLASS POCKET



DETAIL 5 VERTICAL MULLION

DETAIL 6 VERTICAL MULLION DETAIL 7

**RIGHT JAMB** 

DETAIL 3

DETAIL 1

DETAIL 2

HORIZONTAL MULLION

HEAD

LEFT JAMB INSTALLATION DETAILS: FOR EFCO - 403T-2 (SHEAR)

DETAIL 4

BACKFILL WITH SILICONE SEALANT.

VIEW INC. CONFIDENTIAL: THIS DOCUMENT AND THE INFORMATION CONTAINED IN IT ARE CONFIDENTIAL, AND CANNOT BE COPIED OR DISCLOSED IN WHOLE OR IN PART WITHOUT THE EXPRESS WRITTEN CONSENT OF VIEW, INC.®

view

195 SOUTH MILPITAS BLVD.

MILPITAS, CA 95035

www.viewglass.com

v. 408/263.9200

VIEW, INC.®